

Skill, Rule and Knowledge - based Behaviour Detection by Means of ATCOs' Brain Activity

Gianluca Borghini, Pietro Aricò, Gianluca Di Flumeri, Ilenia Graziani, Alfredo Colosimo, Serenella Salinari, Fabio Babiloni, Jean-Paul Imbert, Géraud Granger, Raïlane Benhacene, et al.

▶ To cite this version:

Gianluca Borghini, Pietro Aricò, Gianluca Di Flumeri, Ilenia Graziani, Alfredo Colosimo, et al.. Skill, Rule and Knowledge - based Behaviour Detection by Means of ATCOs' Brain Activity. 5th SESAR Innovation days, Dec 2015, Bologna, Italy. hal-01240319v1

HAL Id: hal-01240319 https://enac.hal.science/hal-01240319v1

Submitted on 9 Dec 2015 (v1), last revised 10 Dec 2015 (v2)

HAL is a multi-disciplinary open access archive for the deposit and dissemination of scientific research documents, whether they are published or not. The documents may come from teaching and research institutions in France or abroad, or from public or private research centers. L'archive ouverte pluridisciplinaire **HAL**, est destinée au dépôt et à la diffusion de documents scientifiques de niveau recherche, publiés ou non, émanant des établissements d'enseignement et de recherche français ou étrangers, des laboratoires publics ou privés.

Skill, Rule and Knowledge-based Behaviors Detection during Realistic ATM Simulations by Means of ATCOs' Brain Activity

Gianluca Borghini, Pietro Aricò, Gianluca Di Flumeri, Ilenia Graziani, Alfredo Colosimo, Serenella Salinari, Fabio Babiloni "Sapienza" University of Rome Rome, Italy borghini@dis.uniroma1.it; ilenia.graziani@gmail.com; [pietro.arico; gianluca.diflumeri; alfredo.colosimo; serenella.salinari; fabio.babiloni]@uniroma1.it

Jean-Paul Imbert, Géraud Granger, Railane Benhacene

Ecole Nationale de l'Aviation Civile Toulouse, France [jean-paul.imbert; geraud.granger; railane.benhacene]@recherche.enac.fr Alessia Golfetti, Stefano Bonelli, Simone Pozzi

Deep Blue Research and Consulting Rome, Italy [alessia.golfetti; stefano.bonelli; simone.pozzi]@dblue.it

Abstract—The aim of this work was to test a neuro-physiological methodology able to discriminate the Skill (S), Rule (R) and Knowledge (K) based cognitive control levels of Air-Traffic-Controllers' performing realistic traffic management tasks . The three categories of human behaviours have been associated to specific cognitive functions (e.g. attention, memory, decision making) already investigated with Electroencephalography (EEG) measurements. A link between S-R-K behaviours and expected frequency bands configurations has been hypothesized. Eventually, specific events have been designed to trigger S, R and K like behaviours and then integrated into realistic Air Traffic Management (ATM) simulations. A machine-learning algorithm has been used to differentiate the three different levels of cognitive control by using brain features extracted from the EEG rhythms of different brain areas, that is, the frontal theta and the parietal alpha activities. Twelve professional Air-Traffic-Controllers (ATCOs) from the École Nationale de l'Aviation Civile (ENAC) of Toulouse (France) have been involved in the study. The results showed that the algorithm was able to differentiate with high discrimination accuracy (AUC > 0.7) the three S-R-K cognitive behaviours during simulated air-traffic scenarios in an ecological ATM environment.

Keywords - EEG; Skill, Rule, Knowledge, ATM, ATCO.

I. INTRODUCTION

According to the framework proposed by Rasmussen [1], the terms *Skill*, *Rule* and *Knowledge*-based (S-R-K) refer to "the degree of conscious control exercised by the individual over his or her activities, depending on the degree of familiarity with the task and the environment". The S-R-K behaviours represent three dynamic and parallel cognitive levels of expertise, where the control of behaviour continuously shifts from a level to another one.

At the skill-based level, the behaviour is regulated by the lowest level of conscious involvement and is characterized by highly routinized and automated activities. In fact, skill-based mode refers to "the smooth execution of highly practiced, largely physical actions in which there is virtually no conscious monitoring". In the ATM environment, a large portion of the expert controller's observable behaviour is skill-based: cursor positioning, command entry, use of phraseology.

Rule-based behaviour is also activated in familiar work situations, but it is distinguished from skill-based behaviour, as "it requires some degrees of conscious involvement and attention. Situation assessment leads to recognition of which procedures apply to particular familiar situations". Events implemented at this level are typical control task, such as rerouting, conflicts detection and management, and coordination.

When faced with unfamiliar situations, where no solutions are already available, it is necessary to move to the knowledgebased level of behaviour. At this level, the User "carries out a task in an almost completely conscious manner. This would occur in a situation where a beginner is performing the task (e.g. a trainee at the beginning of its training) or where an expert is facing with a completely novel situation. In either such cases, the User would have to exert considerable mental effort to assess the situation, and his or her responses are likely to be slow. Also, after each control action, the User would need to review its effect before taking further action, which would probably further slow-down the responses to the situation" [2].

This framework of human performance is a useful means to figure out how humans can deal with ambiguous situations, solve familiar or unfamiliar situations, quickly react to the environmental requests, and set new problems in an efficient and flexible way. It is also a powerful framework to orient design and evaluation of new interface system.



The end research goal of this study is to define quantitative, reliable and valid neuro-physiological indicators for the S-R-K levels. This paper presents the testing and validation of such indicators, using data collected from Air Traffic Controllers' brain activity. The development of the actual SRK mental classifier, to identify S-R-K behaviours in real time would be the next step of the research.

II. MATERIALS AND METHODS

A. Literature review

Two steps were performed to select which brain features to analyse:

- First, S-R-K levels of control were associated to specific cognitive functions,
- Then a literature review was performed on neuroscience research, in order to identify which brain activity frequency bands were linked to the identified cognitive functions.

SRK	Cognitive processes	Bands	Location	Channels ¹
Skill	High Automated processes and long term memory (procedural) Low Executive control (attention and working memory)	Low theta	Frontal	Fc3-Fc4 F5-Fc6 F8
	Low Attention No Decision-making (resolution of conflicts and error detection) No Problem solving	High alpha	Posterior	C3-C4 C5-C6 C1-Cp2 P1-P2 P5-P6 T7-T8 O1-O2
Rule	Less automated processes and long term memory (procedural) than Skill level More executive control (attention and working memory) than Skill level More Attention than Skill level	Increased theta respect to Skill level	Frontal	F1-F2 Fc3-Fc4 F5-Fc6 F7-F8 Af7-F6
	No Decision-making (resolution of conflicts and error detection) No Problem solving	Decrease d alpha respect to Skill level	Parietal	P1-P2 P5-P6 Cp3-Cp4

¹ For the mapping between EEG channels and Brodmann areas, see <u>http://www.brainm.com/software/pubs/dg/BA_10-</u> <u>20_ROI_Talairach/nearesteeg.htm</u>

Knowl edge	No automated processes and long term memory (procedural) Executive control (attention and working memory)	High theta	Frontal	Af3-Af4 Fp1-Fp2 Af7-Fpz F1-F2 F6-F7-F8
	High Attention Decision-making (resolution of conflicts and error detection)	Low alpha	Parietal	_2
	Problem solving	High gamma	Parieto- occipital	_3

Table 1: Association between levels of performance andEEG bands.

Literature evidences show that an increase of electroencephalographic (EEG) power spectral density (PSD), especially over the frontal cortex, in the theta band (4 - 7 Hz), and an EEG PSD decrease in the alpha band (8-12 Hz), over the parietal cortex, have been observed when:

- increase of required automated processes [3][4],
- increase of demands on executive control (attention and working memory) [5]–[8],
- activation of decision-making processes, like resolution of conflicts and error detection [9], or problem solving [10],
- increase of mental workload [11] and task complexity [12].

Based on such evidences, the following hypotheses have been formulated:

- *Skill-based behaviour*: high parietal alpha activity increment with respect to the Rule and Knowledge behaviours.
- *Rule-based behaviour*: frontal theta activity increment and a lower parietal alpha rhythm increase than in the Skill-based condition.
- *Knowledge-based behaviour*: higher frontal theta activation than in the Rule and Skill conditions, and parietal alpha activity increment.



² No specific channels available from the literature review for this specific level of performance.

³ No specific channels available, just generic identification of involved brain areas.

B. Experimental subjects

Twelve professional (age: 40.41±5.54) ATCOs from the École Nationale de l'Aviation Civile (ENAC) of Toulouse (France) have been involved in this study. They were selected in order to have a homogeneous experimental group in terms of age and expertise. They all participated to 5 sessions of onehour on the experimental platform, like the following: Training 1, Experiment 1 (with EEG recording), Training 2, Experiment 2 (with EEG recording), Training 3. These sessions were followed by a final experiment session, named Experiment 3, where data were collected. The experiments have also been attended by two External Expert ATCOs, and two Pseudo-Pilots, who have interacted with the ATCOs with the aim to simulate real-flight communications and to modulate specific S-R-K events. During the sessions, the Experts sat behind the controllers, listening to R/T communications, observing the radar display, monitoring and triggering SRK events and taking note of anything considered relevant. They gathered data both on the performance of the ATCOs, in terms of air-traffic management, and on how the Controllers reacted in the different S-R-K events.

C. Experimental ATM scenario

ATCOs have been asked to perform an ATM simulation using the research simulator hosted at ENAC (Figure 1). The ATM scenario included three levels of difficulty, easy, medium, hard, and lasted 45 minutes. The same experiment was also used to validate a EEG based workload index [13]. The traffic complexity has been modulated by the number of aircraft in the controlled sector and the geometry of conflicts. Six S-R-K events (two for each type, S1, R1, K1, S2, R2, K2) have been inserted into the ATM scenario within coherent difficulty conditions (Figure 2). The S-R-K events have been designed to maximise the realism of ATC tasks (see the following section for more details). The system was calibrated recording ATCOs' brain activity in a *Baseline condition* (rest conditions, with closed and open eyes) and in a *Reference condition* (ATCOs looked at the radar screen without reacting,




Figure 1. Experimental setup: prototypal ATCO working positions developed by ENAC (Toulouse, France) for a research simulator. The ATCO's brain activity has been recorded continuosly and S, R and K events have been marked in order to recognize them within the entire EEG recording.

where two conflict-free flights were being presented). The calibration took place for each ATCO at the beginning of the simulation session.

D. S-R-K events

A Subject Matter Expert (SME) controller from the *Ente Nazionale di Assistenza al Volo* (ENAV, Rome, Italy) was involved in order to create realistic and not disruptive SRK events during the simulation. The events represented an attempt to induce ATCO behaviours associated with S-R-K levels during usual normal air traffic conditions. The following considerations apply to the design of the S-R-K events.

The *S* events were basic interactions with the interface, during the task execution. As the ATCOs participated to previous sessions, we were able to track their progress and make sure they had acquired a high level of proficiency and expertise in the use of the platform interface. This check was needed as not all interface interactions can be classified as Skill-based, only those that are actually carried out at that level. Controllers were asked to visualize the distance between two aircraft (Distance event) and to display the Flight Plan (FPL) trajectory of each aircraft present in the controlled sector (Display FPs).

The R events were mainly control-tasks and conflictsresolutions, during which controllers were also performing skill-events (interaction with the interface). In the two "conflict event" presented, Controllers had to detect and solve a conflict by using the menu of the interface and assigning new altitudes and headings. The hypothesis was that routine conflict detection task represents a familiar situation for ATCOs. Therefore, Controllers would recognize the correct procedures and familiar solutions and then to apply them to solve the conflict.

The *K* events integrated in the scenario were unusual situations. This uncertainty led the Controllers to analyse the situation and to find out the right procedure to cope with the unexpected event. In other words, the ATCOs initially had to analyse the unusual situation (problem setting at the Knowledge-based level) and then came back to the Rule-based level to select the right procedures (problem solving at the Rule-based level, without the need of developing a new solution). In the first Knowledge-based event, "deviation event", Controllers were expected to detect and understand that an aircraft was not following the route filled in the flight plan (FPL). Once contacted, the pilot would state that he was following the right FPL. Controllers needed to understand what was going on.

In the second Knowledge-based event "Unidentified Flying Object (UFO)", the Pseudo-Pilot reported an unknown-traffic detected by the Traffic Collision Avoidance System (TCAS) and a TCAS resolution advisory to avoid a mid-air collision. This unknown aircraft was not displayed on the Controller's radar image. The ATCO was expected to ask additional information to the Pseudo-Pilot. After the avoidance manoeuvre (descent), the Pseudo-Pilot would ask for his previous flight-level, which would display as not changed on the ATCO's HMI. The Controller would see neither the aircraft



responsible of the TCAS advisory nor the implementation of the avoidance manoeuvre.

Each event lasted for about 30 seconds. Due to the need of inserting SRK events into realistic ATM tasks, it was not possible to create "pure" SRK behaviours. While Skill events were basic interactions with the interface and the ATCO could be almost entirely focused on them, the same could not be done for the Rule and Knowledge levels. The Rule events were control tasks and conflicts resolutions, during which controllers were also performing at a skill level (having to interact with the interface to handle them). The Knowledge events involved the three levels: Skill + Rule + Knowledge. Considering the need of building realistic situations and taking into consideration the limitations of a simulation, it was possible to prepare events triggering a uncertainty state in controllers, in other words situations that were peculiar enough to make controllers focus on them to try and recognise a familiar situation. After this initial "what is going on?" state, controllers usually came back to the rule level, finding a procedure to solve the problem or deciding to ignore it. In the latter case, their interpretation was that it was pilot's responsibility or simply not impacting traffic safety.

E. Physiological signals recording and pre-processing

The neurophysiological signals have been recorded by the digital monitoring BEmicro system (EBNeuro system). The thirteen EEG channels (FPz, F3, Fz, F4, AF3, AF4, P3, Pz, P4, POz, O1, Oz, O2) and the EOG channel have been collected with a sampling frequency of 256 (Hz). All the EEG electrodes have been referenced to both the earlobes, grounded to the left mastoid, and the impedances of the electrodes were kept below 10 (k Ω). The bipolar electrodes for the EOG have been positioned vertically above the left eye. The acquired EEG signals have been digitally band-pass filtered by a 4th order Butterworth filter (low-pass filter cut-off frequency: 30 (Hz), high-pass filter cut-off frequency: 1 (Hz)) and the EOG signal has been used to artefacts remove eyes-blink from the EEG data by using the [14]. Although EEG is designed to record cerebral activity, it also records electrical activities arising from sites other than the brain. The recorded activity that is not of cerebral origin is termed "artifact" and can be divided into physiologic and extraphysiologic artifacts. While physiologic artifacts are generated from the patient, they arise from sources other than the brain (i.e. body). Extra-physiologic artifacts arise from outside the body (i.e. equipment, environment). For other sources of artefacts on the EEG signal, specific procedures of the EEGLAB toolbox, based on threshold methods have been used [15]. In particular, three methods have been used for the artefacts rejection: the threshold criteria, the trend estimation and the sample-to-sample difference. In the threshold criteria the EEG epoch has been marked as "artefact" if the EEG amplitude was higher than $\pm 100 (\mu V)$. In the trend estimation, the EEG epoch has been interpolated in order to check the slope of the trend within the considered epoch. If such slope was higher than 3 (no-physiological variation), the considered epoch has been marked as "artefact". The last check calculated the difference between consecutive EEG samples. If such

difference, in terms of amplitude, was higher than 25 (μ V), it meant that an abrupt variation (no-physiological) happened, thus it was marked as "artefact". At the end, the EEG epoch marked as "artefact" have been removed from the EEG recording with the aim to have a clean EEG signals from which estimate the brain parameters for the different analyses. The Power Spectral Density (PSD) has then been estimated by using the Fast Fourier Transform (FFT) in the EEG frequency bands defined for each subject by the estimation of the Individual Alpha Frequency (IAF) value [6].

F. S-R-K estimation

The classification algorithm automatic stop Stepwise Linear Discriminant Analysis (asSWLDA, patent pending [16]), developed by the "Sapienza" University of Rome's spinoff, BrainSigns, has been used to select the most relevant brain spectral features to discriminate the three S-R-K cognitive levels. In particular, the algorithm has been trained by using the brain areas and rhythms found in the scientific literature and described previously (frontal theta and parietal alpha bands). In this way, the algorithm has been trained with brain features extracted from one triplet of S-R-K events (S1, R1, K1) and then tested on the remaining triplet (S2, R2, K2) and viceversa. For each testing triplet, we calculated the Area Under Curve (AUC) values of the Receiver Operating Characteristic (ROC, [17]) by considering couples between S-R-K distributions. The AUC values related to the discrimination accuracy between the three couples of conditions (S vs R, S vs K, R vs K) have been calculated and analysed for each Controller. It has to be underlined that an

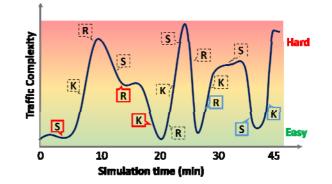


Figure 2. The ATM scenario has been designed with different difficulty conditions (levels of complexity).. The S-R-K events have been selected within coherent difficulty conditions (in red and light-blue squares).

AUC of 1 means a perfect discrimination between the considered classes (S vs R, S vs K, R vs K). On the contrary, if the AUC is equal to 0.5, the algorithm is not able to discriminate the classes. More in general, if the AUC is higher than 0.5 and lower than 0.7, the classification is good, if it is higher than 0.7, the classification is optimum, in other word the classes can be discriminated.



G. Performed analyses

In order to test the effectiveness of the algorithm, for each couple of conditions (S vs R, R vs K, S vs K), we have compared the AUC distributions obtained from the experimental data of all the ATCOs (*Measured AUC*), with the same distributions centred on 0.5 (*Random AUC*), situation corresponding to the *chance level*. As stated before, an AUC of 0.5 means that the algorithm is not able to discriminate the two conditions. We compared the *Random AUC* distributions with the *Measured AUC*, by using three two tailed student t-tests (α =0.05), in order to demonstrate the reliability of the algorithm.

III. RESULTS

The area under curve (AUC) related to the three couples of conditions (S vs R, S vs K, R vs K) have been calculated and reported in figure 4, together with the AUC distribution centred in 0.5 (*Random* AUC). In particular, the results of the statistical tests highlighted that the *Measured* AUC distributions were significantly higher than the *Random* AUC distributions (p<0.001). In other words, the machine-learning algorithm was able to discriminate the S-R-K conditions high reliability (AUC > 0.7), thus providing information about the level of cognitive control of the ATCOs.

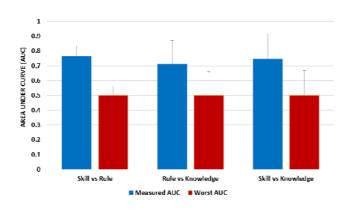


Figure 3. Error bars (CI=.95) related to the *Measured* AUC and the Random AUC distributions, related to the three couples of conditions (S vs R, S vs K and R vs K).

IV. DISCUSSION

The research hypothesis of this study was tested with positive results. The algorithm was able to differentiate significantly the ATCOs' cognitive control behaviours (induced by the ad-hoc designed scenario events) with an accuracy higher than 70%. This result should be taken with due consideration of the limitations of this study.

In the design of the ATM scenarios, we introduced S-R-K events compatible with the air traffic situation of that moment, keeping the ATM simulation as realistic as possible. For this reason, the S-R-K events did not fit perfectly with the Rasmussen's model. However, they fit our purpose of triggering skill-based, rule-based and a "what is going on"

responses (the closest we could get to the Knowledge-based level with experts).

The aim of the analysis was not to identify moments or "pure Skill", or "pure Rule, "or pure Knowledge" within specific events, nor to develop a real-time SRK classifier. Our goal was to test the possibility of using brain activity to discriminate these cognitive control behaviours. In other words, the S, R and K events have been designed with the aim to investigate the possibility to define a metric, based on specific brain features, by which discriminating and quantitatively estimating the cognitive control behaviour (S, R or K) during the execution of an ATM task. The capability of distinguishing these levels is a pre-condition for the actual development of a real-time SRK classifier.

V. CONCLUSIONS

This study demonstrated that it was possible to assess with a high reliability the ATCO's cognitive control level (S-R-K) by monitoring her/his brain activity. To our knowledge, there are no corresponding studies in the existing literature.

Several studies mention the different information processing levels of Skill, Rule, and Knowledge, but we found no mention in these studies of the associated neurophysiological indicators. The aim of this study was to address this gap, by identifying neuro-physiological indicators that could potentially be used to discriminate the S, R and K levels.

The results represent a promising step further in the analysis of human behaviour and demonstrate the possibility of developing new HF tools able to discriminate, also in real-time, the level of operators' cognitive control during ecological tasks. Another possible use might be an online tool for triggering *Adaptive Automations* (AA, [18]-[21]), in which the system behaves depending on the Operator's current level of cognitive control. The authors already implemented a similar solution, but only based on the real-time monitoring of the workload level. Finally, as the level of cognitive control during a task is related to the level of User's expertise, this tool can also be used to track the level of training reached by the User.

ACKNOWLEDGMENT

This work is co-financed by EUROCONTROL on behalf of the SESAR Joint Undertaking in the context of SESAR Work Package E - NINA research project (<u>www.nina-wpe.eu</u>).

References

- J. Rasmussen, Information Processing and Human-Machine Interaction: An Approach to Cognitive Engineering. New York, NY, USA: Elsevier Science Inc., 1986.
- [2] D. Embrey, Understanding human behaviour and error. *Human Reliability Associates*, 1, 1-10, 2005.
- [3] E. Kandel, J. Schwartz, and T. Jessell, *Principles of Neural Science*, *Fourth Edition*. McGraw-Hill Companies, Incorporated, 2000.
- [4] G. Borghini, P. Aricò, I. Graziani, S. Salinari, Y. Sun, F. Taya, A. Bezerianos, N. V. Thakor, and F. Babiloni, "Quantitative Assessment of the Training Improvement in a Motor-Cognitive Task by Using EEG, ECG and EOG Signals," *Brain Topogr.*, Jan. 2015.



- [5] Gevins, A and M. E. Smith, "Neurophysiological measures of cognitive workload during human-computer interaction," *Theor. Issues Ergon. Sci.*, vol. 4, no. 1–2, 2003.
- [6] W. Klimesch, "EEG alpha and theta oscillations reflect cognitive and memory performance: a review and analysis," *Brain Res. Brain Res. Rev.*, vol. 29, no. 2–3, pp. 169–195, Apr. 1999.
- [7] M. B. Sterman, C. A. Mann, D. A. Kaiser, and B. Y. Suyenobu, "Multiband topographic EEG analysis of a simulated visuomotor aviation task," *Int. J. Psychophysiol. Off. J. Int. Organ. Psychophysiol.*, vol. 16, no. 1, pp. 49–56, Feb. 1994.
- [8] O. Jensen, J. Kaiser, and J.-P. Lachaux, "Human gamma-frequency oscillations associated with attention and memory," *Trends Neurosci.*, vol. 30, no. 7, pp. 317–324, Jul. 2007.
- [9] M. Beulen. "The role of theta oscillations in memory and decision making", *Neuroscience and Cognition*. Utrecht University, 2011.
- [10] S. Sandkühler and J. Bhattacharya, "Deconstructing insight: EEG correlates of insightful problem solving," *PloS One*, vol. 3, no. 1, p. e1459, 2008.
- [11] G. Borghini, L. Astolfi, G. Vecchiato, D. Mattia, and F. Babiloni, "Measuring neurophysiological signals in aircraft pilots and car drivers for the assessment of mental workload, fatigue and drowsiness," *Neurosci. Biobehav. Rev.*, Oct. 2012.
- [12] A. Gevins, M. E. Smith, H. Leong, L. McEvoy, S. Whitfield, R. Du, and G. Rush, "Monitoring working memory load during computerbased tasks with EEG pattern recognition methods," *Hum. Factors*, vol. 40, no. 1, pp. 79–91, Mar. 1998.
- [13] Aricò, P., Borghini, G., Di Flumeri, G., Colosimo, A., Graziani, I., Imbert, J. P., ... & Babiloni, F. (2015, August). Reliability over time of EEG-based mental workload evaluation during Air Traffic Management (ATM) tasks. In Engineering in Medicine and Biology Society (EMBC), 2015 37th Annual International Conference of the IEEE (pp. 7242-7245). IEEE.
- [14] G. Gratton, M. G. Coles, and E. Donchin, "A new method for off-line removal of ocular artifact," *Electroencephalogr. Clin. Neurophysiol.*, vol. 55, no. 4, pp. 468–484, Apr. 1983.
- [15] A. Delorme and S. Makeig, "EEGLAB: an open source toolbox for analysis of single-trial EEG dynamics including independent component analysis," J. Neurosci. Methods, vol. 134, no. 1, pp. 9–21, Mar. 2004.
- [16] P. Aricò, G. Borghini, G. Di Flumeri and F. Babiloni, "A Method for the estimation of mental state, in particular of the mental workload and its device" ("Metodo per stimare uno stato mentale, in particolare un carico di lavoro, e relativo apparato"). Patent pending. Number P1108IT00, 2015.
- [17] D. Bamber, "The area above the ordinal dominance graph and the area below the receiver operating characteristic graph," *J. Math. Psychol.*, vol. 12, no. 4, pp. 387–415, Nov. 1975.
- [18] E. A. Byme, R. Parasuraman, "Psychophysiology and Adaptive Automation", Bilogical psychology, Vol. 42, No. 3, 1996, pp 249-268.

- [19] Parasuraman R., Mouloua M., Molloy R., Effects of Adaptive task Allocation on Monitoring of Automated Systems, in Human Factors 38(4), 665-679, 1996.
- [20] M. Uebbing-Rumke, H. Gürlük, D. Schulze-Kissing, "Adaptive Automation Support for Time-Based Operations in ATC", Third International Air Transport & Operations Symposium ATOS, Delft, Nederland, 2012.
- [21] G.F. Wilson, J.D. Lambet, C.A. Russell, "Performance enhancement with Real-Time Physiologically controlled Adaptive Aiding", Proceedings of the Human Factors and Ergonomics Society Annual Meeting, Vol. 44, No. 13, pp. 61-64, 2000.



Answers to Reviewers' comments

Reviewer #1: The paper is relevant to the scope of SESAR. There are a number of industrial applications of phychophysiological measures to gather indications on the human behaviour. In this work, the model to be used to estimate the ATCO behaviour in the three different kind of events (Skill-Rule and Knowledge based) is described and motivated.

Q1: I am wondering if with more trials the method could be further validated. In figure three n.3 it is not clear the scale of the y axis, such as which is the metric and how the authors derived the curve. In the conclusion sections there are English errors to be fixed.

A1: Thank you for appreciate our work. The proposed study was the first step for further investigations. In fact, more ATCOs have been involved in the second phase of the study (22 ATC Students and 15 ATC Experts) and the results will be described in a journal paper. The y-axis of Figure 3 has no scale because it represents the difficulty profile of a generic ATM scenario. For example, the Figure 3 shows an ATM task starting with and easy level and then getting harder upto the peak. Then, the difficulty goes to a medium level and so on. The English has been checked and corrected.

Reviewer #2: Correct spelling for aircraft no plural, one aircraft, a thousand aircraft

'Data' is plural but nowadays is becoming common practice to treat it as a collective singular name figure captions too long

My comments follow the structure of the paper

Q1: Introduction. Explain in more details the hypothesis. Space can be gained (if needed) by omitting figure 2. In particular:

There is no justification as to why in KSB the parietal alpha increase is measured against the reference condition and not the Skill or Rule based condition (page 1-2)

The objective of the study is not clear. Is it to validate a machine learning algorithm to measure/detect different level of control?

The definition of the 'skill based' event shows a poor understanding of that level of cognitive control and thus it invalidates the claim that it has been be measured. Rasmussen's model is a model of expertise, ie how expert knowledge is represented and used during problem solving and decision making. The highest the level of expertise the richer the Repertoire of perception/decisions/actions the person can take with a minimal effort thus at a skill based level.

A1: Thanks for the comments. The "Introduction" section has been updated by better describing the highlighted points.

Q2: Method. From section A to C. The stimuli chosen in this paper to tap on skill based behavior, are trivial motor actions that have no relevance with the level of expertise reached by any participant. In other words there is no connection between asking a person to hit a button corresponding to a known function and Rasmussen characterization of skill based behavior.

The task of detecting a conflict cannot be partitioned in skill based (when it comes to clicking on a function-related button) and rule based when it comes to perceiving the conflict itself. In the perception-action cycle both highly automated knowledge (perception of patterns) and rule based knowledge, associating the pattern with a set of possible solutions intervenes and separating them is basically impossible and certainly attributing interface manipulation to the skill based level and detection to role base-level is totally misguided. Skill-based behavior is not coextensive to interface manipulation. Rasmussen model is one of cognitive behavior and nowhere single manipulations are classified as belonging to one or another level of cognitive behavior.

The description of Knowledge based event in this paper is similarly misguided. Knowledge based behavior occurs when the person has to generate new knowledge, not think a bit harder in order to retrieve existing knowledge elements. The event described is one where aircraft is deviating form an expected pattern, but as such it does not involve controllers to construct new knowledge. What they know about controlling is enough to deal with the circumstances. Knowledge based behavior occurs when the situation is not recognized and there is no existing knowledge to deal with it. The example reported is a simple a/c deviation from its trajectory. This event happened routinely in ATC and no new knowledge need to be generated to deal with it. An example of knowledge based event would be a response from an automated tool that ATCOs would not know how to interpret and how to respond to. A routine variation is NOT a knowledge based event.



The second 'knowledge based' event could be such if the controller had to act in ignorance, but not clear form the description weather ATCOs had to do anything while unknown traffic event were taking place.

A2: Thank the Reviewer for the comments. In the design of the ATM scenarios, we tried to insert S-R-K events compatible with the possible air-traffics of that moment and to keep the ATM simulation as realistic as possible. Probably the S-R-K events do not fit perfectly the ATM conditions in terms of Rasmussen's model, but we designed the S-R-K events with the aim to obtain automatic response (Skill), procedural response (Rule) and a problem solving response (Knowledge). We added a more detailed description of the events triggered: the rule ones are in reality skill + rule; the knowledge ones are attempts to generate a state of confusion, a situation that was as much as possible unfamiliar, so that controllers were forced to build a cognitive model of the situation and to try to find a match with familiar ones. Of course generating knowledge based situations in the ATM domain is quite difficult, as almost all situations (including emergencies) have been proceduralised.

The aim of the analysis was not to separate the S-R-K level within specific events. We wanted to check if by calibrating the machine-learning algorithm (SWLDA) with specific brain features extracted by a triplet of S-R-K events, it would be able to discriminate the other triplet of S-R-K events in terms of variation in the brain activity. In the second knowledge event, the Pseudo-Pilots had been asked to act and to insist about the traffic in front of them in order to make the ATCOs thinking about the unusual condition and to provide indications to the Pilot. Such limitations have been described in the "Conclusion" section.

Q3: Method. Section D. what is an 'artefacts'? This whole section while methodologically relevant does seem too detailed for this conference.

A3: Thank the Reviewer for the comments. A more detailed description has been provided in the section D. The artifacts are electrical activities arising from sites other than the brain. The recorded activity that is not of cerebral origin is termed "artifact".

Q4: Results. They pertain more to test of the learning algorithm but there is no discussion of the results showing that the EEG do not discriminate among any of the three supposedly identified types of cognitive behavior. As such the machine learning algorithm does not seem to be mature enough to claim to be of any use in the ATM domain.

A4: Thanks the Reviewer for the comments. Most of the times, the machine-learning algorithms are calibrated with a huge amount of brain/no-brain features and then used to discriminate the different task conditions. The big differences of our approach are the neuro-physiological evidences that support the brain features selection to calibrate the algorithm (frontal theta and parietal alpha) and they correlations with the cognitive processes used to define the hypotheses. In this case, the brain features provide reliable information for the aim of the study, and the accuracy of the machine-learning algorithm will not be due to the case (many brain features, more possibilities to discriminate the different experimental conditions but, at the same time, with the risk that such accuracy could be due to the case and not to the variation of the considered cognitive phenomena). Furthermore, the "Results" section has been updated to highlight the possibility to discriminate among the S-R-K cognitive control behaviors.

Q5: Discussion/ Conclusions. There is a cursory reference to EID approach and literature, but as there is no discussion of the lack of differentiation among the different types of behavior, not clear what these references mean. Further, given the complexity of the topic, these references should have been discussed in the introduction as potential development or long term scope of this work.

A5: Thank the Reviewer for the comment. We have eliminated such references. The basic idea was that the assessment of user level of cognitive control could be useful also for the design of complex system (and EID was an example of design approach based on the SRK framework).

Q6: Discussion/ Conclusions. Overall this work seems very valuable to a different audience (brain research /neuroscience) as no clear why ATCOs have been involved. The authors could have worked with student population by designing three sets of tasks one implying obvious interface manipulation, one dealing with expected events and one with deviation from those.

A6: Thanks the Reviewer for the comments. In the contest of the NINA project, whom aims were the training assessment and workload evaluation of ATCOs by the analysis of neuro-physiological signals (e.g. EEG), the lack of studies about the possibility to estimate and differentiate the cognitive control behaviours (S-R-K) came out. During the validation phases of the project, we thought it might be the case to investigate such aspects, in terms of neuro-physiological variations, and to involve some professional ATCOs (with Students, the variations of the neuro-physiological signals could be due to learning processes or



unfamiliarity with the task, and not to the different request of cognitive resources or different difficulty levels). Specific S-R-K have been defined to address the proposed work and the results showed promising possibilities to further investigate this field. The outcomes could be various, as it might be possible to better assess the degree of execution of specific task or procedures or to compare different groups of Users (e.g. ATCOs) with the aim to check their expertise.

Reviewer 3: Interesting work.

Q1: The authors could perhaps put some more attention to explaining how they plan to solve the problems that occur when a real operator is at work, continuously at ALL levels of the SRK taxonomy, on different time scales. Since what is measured is a lumped brain activity, how to disentangle the S-R-K related brain activities from the lumped measurement?

A1: We thank the reviewer for the questions. The proposed work is a study about the possibility to define a metric, based on specific brain features, by which discriminating and quantitatively estimating the degree of cognitive effort (Skill, Rule and Knowledge) during the execution of a task. As there are no studies about the use of the brain activity to define such cognitive levels, the results are the first step for further investigations. The limitation highlighted by the Reviewer has been added into the "Conclusion" section.

Q2: Minor point: Ecological interfaces are referred to, but only in the general sense (2002 or before) and not to the very recent ecological interfaces that have been especially designed for ATC tasks (in IEEE journals).

A2: Thank the Reviewer for the comment. We have removed the reference to EID. The basic idea was that the assessment of user level of cognitive control could be useful also for the design of complex system (and EID was an example of design approach based on the SRK framework).

